Food Science of Animal Resources

Food Sci. Anim. Resour. 2022 November 42(6):915~927 DOI https://doi.org/10.5851/kosfa.2022.e47





Improved Flowability and Wettability of Whey Protein-Fortified Skim Milk Powder via Fluidized Bed Agglomeration

Chan Won Seo*

R&D Center, Seoul Dairy Cooperative, Ansan 15407, Korea



Received July 18, 2022
Revised August 16, 2022
Accepted August 16, 2022

*Corresponding author: Chan Won Seo R&D Center, Seoul Dairy Cooperative, Ansan

15407, Korea Tel: +82-31-481-0146 Fax: +82-31-491-9179

E-mail: cwseo87@seoulmilk.co.kr

*ORCID Chan Won Seo

https://orcid.org/0000-0003-0787-2007

Abstract Recently, protein-fortified milk powders are being widely consumed in Korea to prevent sarcopenia, and the demand for high-protein food powders is continuously increasing in the Korean market. However, spray-dried milk proteins have poor flowability and wettability owing to their fine particle sizes and high inter-particle cohesive forces. Fluidized bed agglomeration is widely used to improve the instant properties of food powders. This study investigated the effect of fluidized bed agglomeration on whey protein isolate (WPI)-fortified skim milk powder (SMP) at different SMP/WPI ratios. The fluidized bed process increased the particle size distribution, and agglomerated particles with grape-like structures were observed in the SEM images. As the size increased, the Carr index (CI) and Hausner ratio (HR) values of the agglomerated WPIfortified SMP particles exhibited excellent flowability (CI: <15) and low cohesiveness (HR: <1.2). In addition, agglomerated WPI-fortified SMP particles exhibited the faster wetting time than the instant criterion (<20 s). As a result, the rheological and physical properties of the WPI-fortified SMP particles were effectively improved by fluidized bed agglomeration. However, the fluidized bed agglomeration process led to a slight change in the color properties. The CIE L* decreased, and the CIE b* increased because of the Maillard reaction. The apparent viscosity $(\eta_{a,10})$ and consistency index (K) values of the rehydrated solutions (60 g/180 mL water) increased with the increasing WPI ratio. These results may be useful for formulating protein-fortified milk powder with better instant properties.

Keywords whey protein, milk powder, sarcopenia, fluidized bed, agglomeration

Introduction

Globally, the population of people over the age of 65 is expected to rapidly increase from 524 million in 2010 to nearly 1.5 billion in 2050. Rapid aging is accompanied by degenerative diseases, such as sarcopenia, which is characterized by a reduction in muscle mass and strength (Liao et al., 2019; Park et al., 2021). Dietary protein supplementation is important for preventing muscle loss, and milk proteins are widely used because of their functional, nutritional, and sensorial properties. In particular,

whey protein is well known as an effective stimulant for promoting muscle protein synthesis because it is rapidly digestible and contains all essential amino acids and branch-chain amino acids (Gilmartin et al., 2020; Kobayashi et al., 2016). Englund et al. (2017) found that whey protein supplementation (20 g) for six months in 78.5±5.4 years old elderly people could promote an increase in muscle density, compared to the control group. Mori and Tokuda (2018) also reported a positive effect of whey protein supplementation (22.3 g) with exercise on muscle mass in women aged 65–80 years. Therefore, high-protein supplements are a growing market with a drastic increase in the elderly population, and milk proteins can be used as ideal ingredients for sarcopenia prevention.

Dairy-based powder products are required for instant properties related to rapid dispersion without the formation of lumps. However, spray-dried milk proteins have poor flowability and wettability because of their fine particle size and high interparticle cohesive forces, resulting in slow reconstitution and lump formation problems (Atalar and Yazici, 2019; Ji et al., 2017). The fluidized bed agglomeration process can be used to solve these problems to help produce instant food powder. Fluidized bed agglomeration is defined as the size enlargement from small fine particles to large porous particles, and it can improve physical properties, such as size distribution, flowability, mixing capacity, and dispersibility (Atalar and Yazici, 2021; Park and Yoo, 2020). Currently, protein-fortified milk powders are consumed in Korea to prevent sarcopenia. The demand for high-protein powder products is continuously increasing in the Korean market, and most of these products are manufactured by the dry blending method that simply blends dairy powders, protein powders and other powdered ingredients such as vitamins and minerals (Jang and Oh, 2021; Kang et al., 2020). Some researchers have studied the effects of the fluidized bed agglomeration process on dairy powders such as skim milk powder (SMP; Turchiuli et al., 2013), milk protein isolate (MPI; Ji et al., 2015; Wu et al., 2020), and whey protein isolate (WPI; Ji et al., 2017). However, the effect of the fluidized bed agglomeration process in mixed systems of SMP and milk protein has not yet been studied. Thus, in this study, the improved rheological and physical properties of WPI-fortified SMP produced by a fluidized bed process were investigated, and the influence of the SMP/WPI ratio on fluidized bed agglomeration was also examined.

Materials and Methods

Materials

SMP (37% protein and 49% lactose) was supplied by the Seoul Dairy Cooperative (Ansan, Korea), and WPI (HilmarTM 9410, 89% protein and 0.1% lactose) was obtained from Hilmar Ingredients (CA, USA). The SMP was mixed with WPI at ratios of 9:1 (SMP9/WPI1), 8:2 (SMP8/WPI2), and 7:3 (SMP7/WPI3) to manufacture agglomerated WPI-fortified SMP samples.

Fluidized bed agglomeration process

The fluidized bed agglomeration process was performed according to the method of Barkouti et al. (2013) with slight modification. One kilogram of raw powder was poured into a conical product vessel, and agglomeration of milk powder was conducted using a fluid bed granulator (Fluid Bed Lap System, Einsystem, Anyang, Korea). The temperature of the injected air was set to 95±1°C, and the product temperature in the vessel was maintained at 55±1°C. Distilled water was used as the binder solution, which was pumped at a flow rate of 10 mL/min and sprayed using a fluid spray nozzle at a pressure of 1.5 bar. After spraying with distilled water for 30 min, the agglomerated milk powder was dried using hot air (55°C) for 10 min. The SMP without WPI also agglomerated under the same conditions and was used as the control sample.

Measurement of particle size distribution

The size distributions of the raw and agglomerated WPI-fortified SMP particles were measured using a laser diffraction particle size analyzer (Mastersizer 3000, Malvern Instruments, Worcestershire, UK). The D[3,2] (surface-weighted mean) and span (dispersion index) values were used to determine the size distribution of the agglomerated WPI-fortified SMP particles and were calculated from Eqs. (1) and (2), respectively:

$$D[3,2] = \frac{\sum n_i d_i^3}{\sum n_i d_i^2}$$
 (1)

$$\operatorname{span} = \frac{Dv90 - Dv10}{Dv50} \tag{2}$$

where d_i is the average diameter of the *i* class interval, and n_i is the number of particles with diameter d_i . Dv10, Dv50, and Dv90 are the average particle sizes at 10%, 50%, and 90% of the cumulative size distribution, respectively.

Scanning electron microscopy (SEM) analysis

The microstructure of raw and agglomerated milk powders was investigated using SEM (Genesis-1000, EmCrafts, Seoul, Korea). Powder samples were attached to SEM stubs using double-sided adhesive carbon tape and coated with gold under vacuum prior to observation. SEM analysis was performed at an accelerating voltage of 20 kV and 200× magnification.

Flowability and cohesiveness measurement

The flowability and cohesiveness of the WPI-fortified SMP particles were measured using the Carr index (CI) and Hausner ratio (HR), respectively, which were calculated using the bulk density (ρ_{bulk}) and tapped density (ρ_{tapped}). ρ_{bulk} and ρ_{tapped} were calculated as the mass/volume ratio of the powder samples before and after 1,250 taps, respectively, using a tap density volumeter (BT-301, Bettersize Instrument, Dandong, China), and CI and HR values were calculated from Eqs. (3) and (4):

$$CI = \frac{\rho_{tapped} - \rho_{bulk}}{\rho_{tapped}} \times 100 \tag{3}$$

$$HR = \frac{\rho_{tapped}}{\rho_{bulk}} \tag{4}$$

Powder flowability (%) based on the CI value was classified as follows: <15 very good, 15–20 good, 20–35 fair, 35–45 bad, and >45 very bad. Powder cohesiveness based on the HR value is classified follows: <1.2 low, 1.2–1.4 intermediate, >1.4 high (Atalar and Yazici, 2018; Szulc and Lenart, 2013).

Wettability measurement

The wetting time (t_w) was used to evaluate the hydration properties of raw and agglomerated WPI-fortified SMP particles. As described by Atalar and Yazici (2018), the required time to complete wetting and immersion of 5 g powders in 100 mL

distilled water (23±1°C) was measured as the wetting time.

Color analysis

Color analysis of the raw and agglomerated WPI-fortified SMP samples was performed using a "Colorflex" colorimeter (Hunter Associates Laboratory, Reston, VA, USA), which was calibrated using a standard white tile (x=80.32; y=85.18; z=89.28) before measurement. The results were described using EasyMatchQC ver 4.77 software in terms of L* (lightness index) ranging from 0 (dark) to+100 (light), a* (redness index) ranging from -60 (green) to +60 (red), and b* (yellowness index) ranging from -60 (blue) to +60 (yellow), according to the international color system.

Rheological measurement of rehydrated milk beverages

Agglomerated milk powder (60 g) was dissolved in 180 mL of drinking water to investigate the rheological properties of the rehydrated milk beverages. Rheological measurements were performed using a HAKKE Roto Visco-1 (Thermo Fisher Scientific, Waltham, MA, USA) equipped with a cone-plate geometry, and data were obtained at a shear rate range of 0.4 to $100 \, \text{s}^{-1}$. The data were fitted to the following power-law model to describe the flow behavior of rehydrated solutions:

$$\sigma = K\dot{\gamma}^n \tag{5}$$

where σ is the shear stress (Pa), $\dot{\gamma}$ is the shear rate (s⁻¹), K is the consistency index, and n is the flow behavior index. The apparent viscosity ($\eta_{a,10}$) of the sample was calculated at 10 s⁻¹ using the K and n values obtained from the power-law model.

Statistical analysis

All experiments were conducted in triplicates, and data are expressed as the mean±SD. Statistical analysis was performed using one-way ANOVA, followed by Tukey's test using the IBM SPSS Statistics 24 software suite (IBM, Armonk, NY, USA). The significance level was set at p<0.05.

Results and Discussion

Particle size and distribution

Particle size and distribution are important characteristics of food powders and can be closely linked to other physical properties, such as density, flowability, and reconstitution. The particle size distribution profiles of the raw and agglomerated WPI-fortified SMP samples are presented in Fig. 1, which shows that the particle size distribution of raw SMP and WPI-fortified SMP samples moved to the large size region as they agglomerated. These results indicate that the particle size of the powders was increased by the fluidized bed process. In principle, fluidized bed agglomeration is performed by spraying the binder solution onto the powders flowing upward by airflow. This process consists of three steps: 1) wetting, 2) coalescence, and 3) consolidation (Atalar and Yazici, 2021; Lim et al., 2021). The raw particles are fluidized by rising hot air, and their surfaces are wetted by a sprayed binder solution, which makes them bind together by the formation of liquid bridges owing to the collision of sticky particles, which then turns liquid bridges into solid bridges, leading to the anchoring of the agglomerated particles (Atalar and Yazici, 2019; Barkouti et al., 2013). Therefore, the fluidized bed process can effectively

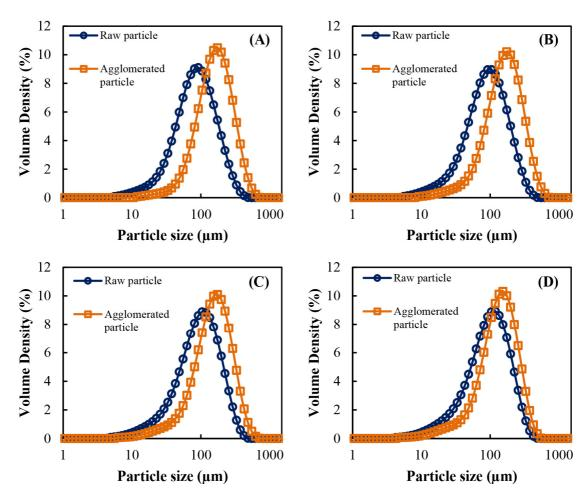


Fig. 1. Particle size distribution of raw and agglomerated WPI-fortified SMP particles with different SMP/WPI ratios. (A) SMP, (B) SMP9/WPI1, (C) SMP8/WPI2, and (D) SMP7/WPI3. WPI, whey protein isolate; SMP, skim milk powder.

produce agglomerated milk powder.

The particle size and distribution values (D[3,2], Dv10, Dv50, Dv90, and span) of the raw and agglomerated WPI-fortified SMP samples are listed in Table 1. The D[3,2] values of raw powders exhibited similar D[3,2] values, which were about 61.6–63.0 µm. But, the D[3,2] values of the agglomerated powders increased in the order SMP7/WPI3 (147%)<SMP8/WPI2 (164%)<SMP9/WPI1 (186%)<SMP (208%), and other particle size values (Dv10, Dv50, and Dv90) also showed a similar tendency. In general, fluidized bed agglomeration is influenced by powder composition, particle size, binder type, and process conditions (Barkouti et al., 2013; Park and Yoo, 2020). In this study, the agglomeration of the WPI-fortified SMP samples may be strongly affected by the powder composition because the fluidized bed agglomeration process was carried out under the same conditions. According to Atalar and Yazici (2019), hydrophilic sugars such as lactose can improve the wettability of food powders, promoting the formation of liquid bridges between particles. Therefore, SMP with high lactose content can be more easily agglomerated by the fluidized bed process than WPI with low lactose content.

One purpose of fluidized bed agglomeration is to achieve a uniform particle size distribution. In general, the span value is used to assess the homogeneity and polydispersity of food powders (Chever et al., 2017). The span values of raw WPI-fortified SMP samples decreased from 2.02 to 1.84 with the increase in WPI ratio. This result can be explained by the increase in Dv50 values, as shown in Table 1. After the fluidized bed process, the span values of the agglomerated SMP and

Table 1. Size distribution of raw and agglomerated WPI-fortified SMP particles with different SMP/WPI ratios

Sample		D[3,2] (μm)	Dv10 (μm)	Dv50 (μm)	Dv90 (μm)	Span
Raw powder	WPI	61.6 ± 0.59^a	29.2 ± 0.35^a	108.8 ± 1.53^a	218 ± 2.52^{a}	1.73±0.01 ^a
	SMP	63.0 ± 0.47^{a}	33.5 ± 0.15^{b}	87.7 ± 0.60^{b}	211 ± 4.62^{ab}	$2.02{\pm}0.04^{b}$
	SMP9/WPI1	62.4±0.21ª	33.1 ± 0.15^{bc}	90.8 ± 0.35^{b}	$203{\pm}1.73^{ab}$	1.87 ± 0.02^{c}
	SMP8/WPI2	62.7 ± 0.49^a	32.5 ± 0.20^{bc}	95.6±0.93°	210 ± 2.00^{ab}	$1.86 \pm 0.01^{\circ}$
	SMP7/WPI3	61.9 ± 0.58^a	31.7 ± 0.32^{c}	$97.1 \pm 1.06^{\circ}$	$210{\pm}2.08^{ab}$	1.84 ± 0.01^{c}
Agglomerated powder	SMP	130.7±2.31 ^b	73.6±1.21 ^d	169.3±3.06 ^d	345±7.55°	1.61±0.02 ^d
	SMP9/WPI1	115.7±1.53°	66.3 ± 0.91^{e}	159.7±2.31e	322 ± 6.35^{d}	$1.60{\pm}0.01^d$
	SMP8/WPI2	103.3 ± 0.58^{d}	$59.3 \pm 0.21^{\rm f}$	$151.3 \pm 1.53^{\rm f}$	306±2.52e	1.63 ± 0.01^d
	SMP7/WPI3	90.7±1.59e	52.7 ± 0.76^{g}	136.7 ± 1.15^{g}	$269 \pm 2.00^{\rm f}$	$1.58{\pm}0.01^{d}$

Values are the means of three measurements±SD.

WPI-fortified SMP samples were in the range of 1.58–1.63, and the span values of the agglomerated powders were much lower than those of the raw powders. This reduction in span values indicates a narrow size distribution with homogenous particles. From these results, it was found that WPI enrichment could slightly suppress the agglomeration of SMP by the reduction of liquid bridges between particles due to the decrease in hydrophilic sugar content, but it was concluded that the fluidized bed agglomeration process can effectively improve the particle size distribution.

Particle morphology

SEM analysis was used to visualize the microstructures of the SMP and WPI-fortified SMP particles. Fig. 2 shows the SEM images of the raw and agglomerated powders with different structures. The raw SMP (Fig. 2A) and WPI (Fig. 2B) showed small spherical particles, which are typical of milk powders produced by spray dryers (Atalar and Yazici, 2019). Some particles were connected; thus, the particle size distribution was approximately 30–200 mm, consistent with the particle size distribution results shown in Table 1. The fluidized bed agglomeration process had noticeable effects on the size and shape of the SMP and WPI-fortified SMP particles. The SMP was effectively agglomerated by the fluidized bed process, which led to a grape-like structure with high porosity (Fig. 2C). This result can be attributed to the better intermolecular interactions between the SMP particles during the fluidized bed process. Generally, a highly porous structure can improve the reconstitution properties of food powders because it allows water to penetrate easily into the void spaces of agglomerated particles (Ji et al., 2015; Lee and Yoo, 2021; Wu et al., 2020). WPI-fortified SMP particles (Fig. 2D) were partially agglomerated by the fluidized bed process, resulting in the formation of smaller agglomerated particles than agglomerated SMP particles. This result may be due to the lower compatibility between the SMP and WPI particles, which can be explained by the lower wettability of the WPI particles than that of the SMP particles, as described previously. These results suggest that the microstructure of SMP is strongly affected by the fluidized bed agglomeration process and that the enrichment of WPI particles can influence the agglomeration of SMP particles.

Density, flowability and cohesiveness

The physical properties of the raw and agglomerated WPI-fortified SMP samples are presented in Table 2. The bulk

^{a-g} Mean values in the same line with different letters are significantly different (p<0.05).

The SMP (skim milk powder) was mixed with WPI (whey protein isolate) at different ratios of 9:1 (SMP9/WPI1), 8:2 (SMP8/WPI2), and 7:3 (SMP7/WPI3).




Fig. 2. Scanning electron microscopy images of raw and agglomerated particles at 200× magnification. (A) Raw SMP, (B) raw WPI, (C) agglomerated SMP, and (D) agglomerated SMP7/WPI3. SMP, skim milk powder; WPI, whey protein isolate.

Table 2. Density and flow properties of raw and agglomerated WPI-fortified SMP particles with different SMP/WPI ratios

Sample		ρ _{bulk} (g/cm ³)	$\rho_{tapped} \left(g/cm^3 \right)$	CI (%)	HR	$t_{w}(s)$
Raw powder	SMP	$0.64{\pm}0.01^{a}$	$0.78{\pm}0.01^a$	18.18 ± 0.75^a	1.22±0.01a	>120
	SMP9/WPI1	0.57 ± 0.01^{b}	0.70 ± 0.01^{b}	18.87 ± 0.75^{a}	1.23±0.01ª	>120
	SMP8/WPI2	$0.52{\pm}0.01^{c}$	0.66 ± 0.01^{c}	$20.70{\pm}1.43^{ab}$	1.26 ± 0.02^{ab}	>120
	SMP7/WPI3	$0.48{\pm}0.01^{\rm d}$	0.63 ± 0.01^d	22.51 ± 2.12^{b}	1.29 ± 0.04^{b}	>120
Agglomerated powder	SMP	0.38±0.01e	0.47±0.00°	18.14±0.73ª	1.22±0.01a	4.33±0.58 ^a
	SMP9/WPI1	$0.45{\pm}0.00^{\rm f}$	$0.51 {\pm} 0.01^{\mathrm{f}}$	11.82±1.39°	1.13 ± 0.02^{c}	4.67 ± 0.58^a
	SMP8/WPI2	$0.44{\pm}0.01^{\mathrm{f}}$	$0.50{\pm}0.00^{\rm f}$	$11.22\pm0.80^{\circ}$	1.13±0.01°	5.67 ± 1.15^a
	SMP7/WPI3	$0.45{\pm}0.01^{\rm f}$	$0.50{\pm}0.01^{\rm f}$	$8.99{\pm}1.36^{c}$	1.10 ± 0.02^{c}	14.33 ± 2.08^{b}

Values are the means of three measurements±SD.

density (ρ_{bulk}) and tapped density (ρ_{tapped}) of raw powders were in the range of 0.48–0.64 g/cm³ and 0.63–0.78 g/cm³, respectively, and both ρ_{bulk} and ρ_{tapped} values decreased to 0.38–0.45 g/cm³ and 0.47–0.51 g/cm³ after fluidized bed

^{a-f} Mean values in the same column with different letters are significantly different (p<0.05).

The SMP (skim milk powder) was mixed with WPI (whey protein isolate) at different ratios of 9:1 (SMP9/WPI1), 8:2 (SMP8/WPI2), and 7:3 (SMP7/WPI3).

CI, Carr index; HR, Hausner ratio.

agglomeration process, respectively. These results were similar to those by Ji et al. (2017), which reported that WPI powders agglomerated using a lecithin solution as a binder. According to Chever et al. (2017), the fluidized bed process produces a powder with a lower density owing to additional voids caused by the formation of porous structures during the agglomeration process (Ji et al., 2015; Wu et al., 2020). Therefore, the lower ρ_{bulk} and ρ_{tapped} values of the agglomerated WPI-fortified SMP particles can be attributed to the additional voids within the porous structure of the agglomerated powders by the fluidized bed process.

The ability to flow easily is an important property related to transfer, weighing, storage, and blending (Lee and Yoo, 2021). The flowability and cohesiveness of food powders can be described using the CI and HR, respectively. As shown in Table 2, the CI values of the raw SMP showed good flowability (CI: 15–20) and increased from 18.2 to 22.5 as the WPI ratio increased, indicating fair flowability (CI: 20–25). The HR values of the raw powders exhibited intermediate cohesiveness (HR: 1.2–1.4) and increased with increasing WPI ratio. In contrast, the CI and HR values of the agglomerated powders decreased with increasing WPI ratio, and the CI and HR values of the agglomerated WPI-fortified SMP particles exhibited very good flowability (CI: <15) and low cohesiveness (HR: <1.2). These results indicate that the physical properties of WPI-fortified SMP particles can be improved by the fluidized bed agglomeration process. The improved flowability and cohesiveness of the agglomerated powders can be explained by the increased particle size, which can reduce the particle surface area and decrease friction between the particles (Lim et al., 2021; Park and Yoo, 2020). However, the fluidized bed process did not improve the CI and HR values of the agglomerated SMP samples. This result may be due to the lower ρ_{bulked} and ρ_{tapped} values of agglomerated SMP particles as compared to the WPI-fortified particles (Lee and Yoo, 2020). From these results, it was suggested that the physical properties of SMP particles are greatly affected by the addition of WPI particles and that the fluidized bed agglomeration process can effectively improve the flowability and cohesiveness of WPI-fortified SMP particles.

Wettability

Wettability of powders is defined as its ability to overcome surface tension at the interface between liquid and particles, and good wettability is very important for powder products because it is closely related to the hydration properties (Atalar and Yazici, 2018; Ji et al., 2017). The hydration properties of raw and agglomerated WPI-fortified SMP particles were shown in Fig. 3 and Table 2. The raw SMP and WPI-fortified SMP particles had a long wetting time (tw) of >120 s and floated on the water surface with lump formation, as shown in Fig. 3. According to Nascimento et al. (2021), fine particles can penetrate into spaces between large particles and lead to more compact powders. These compact particles do not allow water to penetrate inside the particles, which can form lumps and float on water surface. In contrast, agglomerated SMP and WPI-fortified SMP particles displayed faster wetting, as demonstrated by the decrease in wetting time to 4.33-14.3 s. The same effect was also observed in other studies of isolated protein powders, such as MPI (Wu et al., 2020), pea protein isolate (Nascimento et al., 2021), and soy protein isolate (Machado et al., 2014). This improved wettability can be explained by the large particle size and the porous structure of agglomerated particles. As previously described, the large porous structure can allow water to easily penetrate into the void spaces of agglomerated particles, facilitating the wetting of powders (Custodio et al., 2020; Wu et al., 2020). Although wetting time of agglomerated WPI-fortified SMP particles increased from 4.67 s to 14.3 s with increasing WPI ratio, they showed the faster wetting time than the instant criterion (<20 s) described by Chever et al. (2017). Consequently, the rehydration properties of WPI-fortified SMP particles can be effectively improved by the fluidized bed agglomeration process.




Fig. 3. Wettability of SMP and WPI-fortified SMP particles with different SMP/WPI ratios. (A) Raw powder, (B) agglomerated powder. SMP, skim milk powder; WPI, whey protein isolate.

Color properties

Color is a significant factor in the sensory aspect of food powders, and the changes in the color parameters (L*, a*, and b*) of raw and agglomerated powders are summarized in Table 3. The L* decreased with an increase in the WPI ratio, and the agglomerated powders had lower L* than the raw powders, indicating that the color became darker owing to fluidized bed agglomeration. Similar results were observed by Lee et al. (2021), who reported that the L* of carboxymethyl cellulose powder decreased from 88.3 to 83.7 after fluidized bed agglomeration. This result can be attributed to the increase in particle size. According to Sakhare et al. (2014), larger particle size can decrease the whiteness of food powder. In the case of b*, agglomerated powders have higher values than raw powders, indicating that fluidized bed agglomeration can increase the yellowness of milk powders. The higher b* of agglomerated powders can be explained by the brown pigments produced by the Maillard reaction, which can be accelerated at high temperatures because of hot air (Zulueta et al., 2013). Consequently, the color properties of dairy-based food powders can be influenced by the fluidized bed agglomeration process, which can lead to a decrease in the L* and an increase in the b* owing to the Maillard reaction.

Flow behavior of rehydrated milk beverages

The shear stress (σ) versus shear rate ($\dot{\gamma}$) data were applied to the power law model to describe the flow behavior of rehydrated milk beverages with agglomerated powders, and the experimental results were well fitted to the power law model with high r^2 (0.97–0.98), as shown in Table 4. The rehydrated solutions with the SMP and SMP9/WPI1 samples exhibited Newtonian behavior with flow behavior index values of close to 1 (n=0.98–1.02). The n value decreased slightly with increasing WPI ratio, and the rehydrated solution with the SMP7/WPI3 sample showed little shear-thinning behavior (n=0.76). Similar results were reported by Bazinet et al. (2004), who found that the WPI dispersion exhibited shear-thinning behavior above a concentration of 10%. This shear-thinning behavior of the WPI solution can be explained by the breakdown of weak bonds, such as hydrogen and ionic bonds, in the protein network at high shear rates, which can lead to a decrease in viscosity (González-Tello et al., 2009; Tang et al., 1993). The apparent viscosity ($\eta_{a,10}$) and consistency index (K) values of rehydrated solutions were also influenced by the enrichment of WPI and increased with an increase in the WPI ratio. The

Table 3. Color properties of raw and agglomerated WPI-fortified SMP samples with different SMP/WPI ratios

Commis		Color			
Sample		CIE L*	CIE a*	CIE b*	
Raw powder	SMP	95.3±0.11a	-3.39 ± 0.05^{a}	18.5±0.12a	
	SMP9/WPI1	94.8 ± 0.09^{b}	-2.94 ± 0.06^{b}	$18.1 {\pm} 0.09^a$	
	SMP8/WPI2	94.5±0.05°	-2.36 ± 0.02^{c}	17.1 ± 0.03^{b}	
	SMP7/WPI3	94.3 ± 0.06^{de}	-2.11 ± 0.03^{d}	16.8 ± 0.07^{b}	
Agglomerated powder	SMP	94.2±0.12 ^{ef}	-3.53±0.07e	21.2±0.43°	
	SMP9/WPI1	$94.0{\pm}0.06^{\rm fg}$	$-3.11{\pm}0.02^{\rm f}$	20.5 ± 0.10^d	
	SMP8/WPI2	$93.9{\pm}0.08^{gh}$	-2.59 ± 0.03^{g}	19.5 ± 0.37^{e}	
	SMP7/WPI3	$93.8{\pm}0.05^{h}$	-2.15 ± 0.04^{d}	$18.4{\pm}0.15^{a}$	

Values are the means of three measurements±SD.

^{a-h} Mean values in the same column with different letters are significantly different (p<0.05).

The SMP (skim milk powder) was mixed with WPI (whey protein isolate) at different ratios of 9:1 (SMP9/WPI1), 8:2 (SMP8/WPI2), and 7:3 (SMP7/WPI3).

Table 4. Flow behavior of rehydrated milk beverages with agglomerated WPI-fortified SMP samples

Commis	Apparent viscosity η _{a,10} (mPa s)		Power law			
Sample		n	K (mPa s ⁿ)	r^2		
SMP	7.14±0.45a	1.02 ± 0.07^{a}	6.72±1.55 ^a	0.98		
SMP9/WPI1	8.10 ± 1.02^{a}	0.98 ± 0.02^{a}	$8.58{\pm}1.35^{a}$	0.98		
SMP8/WPI2	$8.94{\pm}0.44^{b}$	0.91 ± 0.02^{b}	10.96 ± 0.72^{b}	0.97		
SMP7/WPI3	10.99 ± 0.68^{c}	$0.76 \pm 0.03^{\circ}$	19.21±2.22°	0.98		

Values are the means of three measurements±SD.

higher viscosity of the rehydrated solution containing the SMP7/WPI3 sample may be attributed to the higher concentration of protein aggregates. According to Morison and Mackay (2001), the viscosity of whey protein solutions is governed by whey protein and depends on the protein concentration. Therefore, these results indicate that the SMP/WPI ratio can influence the flow behavior of rehydrated milk beverages with agglomerated WPI-fortified SMP samples.

Conclusion

The high-protein dairy powder is being consumed to prevent sarcopenia. However, spray-dried milk proteins have poor flowability and wettability owing to their fine particle sizes and high inter-particle cohesive forces. This study aimed to investigate the effect of fluidized bed agglomeration on SMP fortified with WPI with varying SMP/WPI ratios to resolve these problems. The fluidized bed process increased the particle size distribution, and SEM images of the agglomerated particles showed a grape-like structure with high porosity, which can contribute to good reconstitution properties. The CI and HR values of agglomerated WPI-fortified SMP particles exhibited very good flowability (CI: <15) and low cohesiveness (HR: <1.2) compared to raw WPI-fortified SMP particles. In addition, agglomerated WPI-fortified SMP particles exhibited the faster wetting time than the instant criterion (<20 s). However, the level of agglomeration decreased with increasing WPI ratio, resulting in a slight decrease in particle size and wettability. Therefore, it can be recommended that the SMP with a high ratio of WPI (SMP7/WPI3) requires the longer agglomeration time in the fluidized bed process. However, the extension of agglomeration time should be carefully considered from a color point of view, because the fluidized bed process can decease the CIE L* and increase the CIE b* due to the Maillard reaction. Although WPI enrichment can slightly suppress the agglomeration of SMP particles, the fluidized bed agglomeration process can effectively improve the physical properties such as particle size distribution, flowability, and wettability of WPI-fortified SMP particles. In addition, the rehydrated milk beverage with the agglomerated SMP7/WPI3 sample (60 g in 180 mL water) can be expected to provide approximately 19.3 g of whey protein and a total of 31.7 g of proteins. Therefore, these results may be useful in formulating protein-fortified dairy powders with better instant property.

Conflicts of Interest

The authors declare no potential conflicts of interest.

^{a-c} Mean values in the same column with different letters are significantly different (p<0.05).

The SMP (skim milk powder) was mixed with WPI (whey protein isolate) at different ratios of 9:1 (SMP9/WPI1), 8:2 (SMP8/WPI2), and 7:3 (SMP7/WPI3).

Author Contributions

The article is prepared by a single author.

Ethics Approval

This article does not require IRB/IACUC approval because there are no human and animal participants.

References

- Atalar I, Yazici F. 2018. Influence of top spray fluidized bed agglomeration conditions on the reconstitution property and structure modification of skim yoghurt powder. J Food Process Preserv 42:e13414.
- Atalar I, Yazici F. 2019. Effect of different binders on reconstitution behaviors and physical, structural, and morphological properties of fluidized bed agglomerated yoghurt powder. Dry Technol 37:1656-1664.
- Atalar I, Yazici F. 2021. Top-spray agglomeration process applications in food powders: A review of recent research advances. Eur Food Sci Eng 2:18-25.
- Barkouti A, Turchiuli C, Carcel JA, Dumoulin E. 2013. Milk powder agglomerate growth and properties in fluidized bed agglomeration. Dairy Sci Technol 93:523-535.
- Bazinet L, Trigui M, Ippersiel D. 2004. Rheological behavior of WPI dispersion as a function of pH and protein concentration. J Agric Food Chem 52:5366-5371.
- Chever S, Méjean S, Dolivet A, Mei F, Den Boer CM, Le Barzic G, Jeantet R, Schuck P. 2017. Agglomeration during spray drying: Physical and rehydration properties of whole milk/sugar mixture powders. LWT-Food Sci Technol 83:33-41.
- Custodio GR, de Souza LFG, Nitz M, Andreola K. 2020. A protein powder agglomeration process using açaí pulp as the binder: An analysis of the process parameters. Adv Powder Technol 31:3551-3561.
- Englund DA, Kirn DR, Koochek A, Zhu H, Travison TG, Reid KF, von Berens Å, Melin M, Cederholm T, Gustafsson T, Fielding RA. 2017. Nutritional supplementation with physical activity improves muscle composition in mobility-limited older adults, the VIVE2 study: A randomized, double-blind, placebo-controlled trial. J Gerontol A Biol Sci Med Sci 73:95-101.
- Gilmartin S, O'Brien N, Giblin L. 2020. Whey for sarcopenia; can whey peptides, hydrolysates or proteins play a beneficial role? Foods 9:750.
- González-Tello P, Camacho F, Guadix EM, Luzón G, González PA. 2009. Density, viscosity and surface tension of whey protein concentrate solutions. J Food Process Eng 32:235-247.
- Jang JH, Oh N. 2021. Current trends in the food industry for development of milk protein based products. Food Sci Anim Resour Ind 10:75-84.
- Ji J, Cronin K, Fitzpatrick J, Fenelon M, Miao S. 2015. Effects of fluid bed agglomeration on the structure modification and reconstitution behaviour of milk protein isolate powders. J Food Eng 167:175-182.
- Ji J, Cronin K, Fitzpatrick J, Miao S. 2017. Enhanced wetting behaviours of whey protein isolate powder: The different effects of lecithin addition by fluidised bed agglomeration and coating processes. Food Hydrocoll 71:94-101.
- Kang Y, Kim N, Choi YJ, Lee Y, Yun J, Park SJ, Park HS, Chung YS, Park YK. 2020. Leucine-enriched protein supplementation increases lean body mass in healthy Korean adults aged 50 years and older: A randomized, double-blind,

- placebo-controlled trial. Nutrients 12:1816.
- Kobayashi Y, Somoto Y, Mitsuyama E, Tanaka A, Yuda N, Nakada H, Yamada A, Yamauchi K, Abe F, Nagasawa T. 2016. Supplementation of protein-free diet with whey protein hydrolysates prevents skeletal muscle mass loss in rats. J Nutr Intermed Metab 4:1-5.
- Lee D, Min G, Roh W, Yoo B. 2021. Effect of various types of sugar binder on the physical properties of gum powders prepared via fluidized-bed agglomeration. Foods 10:1387.
- Lee D, Yoo B. 2021. Cellulose derivatives agglomerated in a fluidized bed: Physical, rheological, and structural properties. Int J Biol Macromol 181:232-240.
- Lee H, Yoo B. 2020. Agglomerated xanthan gum powder used as a food thickener: Effect of sugar binders on physical, microstructural, and rheological properties. Powder Technol 362:301-306.
- Liao Y, Peng Z, Chen L, Zhang Y, Cheng Q, Nüssler AK, Bao W, Liu L, Yang W. 2019. Prospective views for whey protein and/or resistance training against age-related sarcopenia. Aging Dis 10:157-173.
- Lim DH, Letona A, Lee M, Lim D, Han NS, Chung D. 2021. Fluidized-bed granulation of probiotics-encapsulated spraydried skim milk powder: Effects of a fluidizing aid, moisture-activation and dehydration. Foods 10:1600.
- Machado VG, Hirata TAM, Menegalli FC. 2014. Agglomeration of soy protein isolate in a pulsed fluidized bed: Experimental study and process optimization. Powder Technol 254:248-255.
- Mori H, Tokuda Y. 2018. Effect of whey protein supplementation after resistance exercise on the muscle mass and physical function of healthy older women: A randomized controlled trial. Geriatr Gerontol Int 18:1398-1404.
- Morison KR, Mackay FM. 2001. Viscosity of lactose and whey protein solutions. Int J Food Prop 4:441-454.
- Nascimento RF, Rosa JG, Ávila MF, Taranto OP. 2021. Pea protein isolate fluid dynamics and characterization obtained by agglomeration in pulsed fluidized bed. Particul Sci Technol 39:809-819.
- Park J, Yoo B. 2020. Particle agglomeration of gum mixture thickeners used for dysphagia diets. J Food Eng 279:109958.
- Park JM, Kim YH, Lee SY, Kim AJ. 2021. Effect size of dietary supplementation and physical exercise interventions for sarcopenia in middle-aged women. Prev Nutr Food Sci 26:380-387.
- Sakhare SD, Inamdar AA, Soumya C, Indrani D, Rao GV. 2014. Effect of flour particle size on microstructural, rheological and physico-sensory characteristics of bread and south Indian parotta. J Food Sci Technol 51:4108-4113.
- Szulc K, Lenart A. 2013. Surface modification of dairy powders: Effects of fluid-bed agglomeration and coating. Int Dairy J 33:55-61.
- Tang Q, Munro PA, McCarthy OJ. 1993. Rheology of whey protein concentrate solutions as a function of concentration, temperature, pH and salt concentration. J Dairy Res 60:349-361.
- Turchiuli C, Smail R, Dumoulin E. 2013. Fluidized bed agglomeration of skim milk powder: Analysis of sampling for the follow-up of agglomerate growth. Powder Technol 238:161-168.
- Wu S, Fitzpatrick J, Cronin K, Maidannyk V, Miao S. 2020. Effects of spraying surfactants in a fluidised bed on the rehydration behaviour of milk protein isolate powder. J Food Eng 266:109694.
- Zulueta A, Barba FJ, Esteve MJ, Frígola A. 2013. Changes in quality and nutritional parameters during refrigerated storage of an orange juice—milk beverage treated by equivalent thermal and non-thermal processes for mild pasteurization. Food Bioprocess Technol 6:2018-2030.